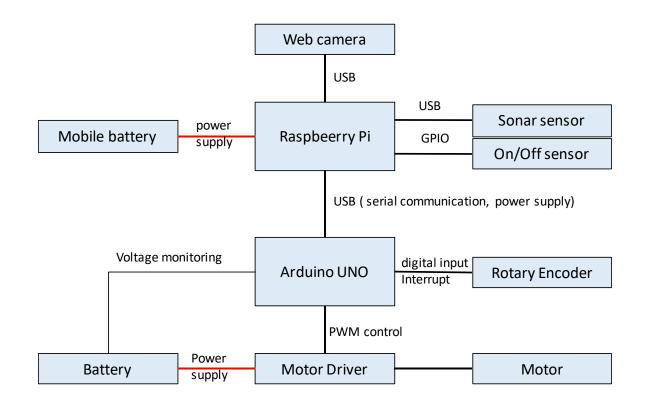
# **Education for Embedded System**

			-		
Name	USHIIMARU S	ninji	E-mail	ushimaru@numazu-ct.ac.jp	6.8
Job Title	Professor		Degree	Doctor of Science	
Academic Society and Association		n Inform	Information Processing Society of Japan		
Research Keywo	Raspb	erry Pi , Arduind	o, Embedded System		
Technical Fie possible for coll	• Co		edded System using Raspberry F encoder and various sensors ed software	Pi and Arduino	

#### Details of the Research Theme

Raspberry Pi and Arduino, which are inexpensive, easily available, and have a lot of information, have been widely used as introductory education for embedded systems. Techniques can be provided based on the experience of introducing these into actual education.



Structure of Autonomous Moving System using Raspberry Pi and Arduino (Example)

# Development of machine learning model embedded microcomputer IoT system

Name	Jeong, ManYong		E-mail	jeong@numazu-ct.ac.jp	
Job Title	Professor		Degree	Doctor of Engineering	4-1
Academic Association			•	Society of Mechanical Engineers (JSME), ation Processing Society of Japan (IPSJ)	
			near Vibration, eering, Compute	Machine Learning, Deep er Vision	Learning, Traffic
Technical Fid possible for co	elds and Topics llaboration	Raspb	erry pie, Ard	m (Using microcomputers, s uino and Lattepanda, s e device etc.), Machine Learr	sensing technique,

#### Details of the Research Theme


Researches in our lab focus on two intimately connected branches of computer vision and edge computing. In both fields, we are interested in applications of deep learning techniques for object recognition, scene categorization, human motion recognition etc. and machine learning techniques for state analysis of human body, human motion recognition, abnormal diagnosis etc.

**Development of traffic simulation system:** The simulation technology plays a key role in developing Intelligent Transportation System 'ITS'. We aspire to develop simulation systems with high-forecasting ability traffic flow data and help intersection agent control the traffic signal efficiently. Intersection agents collaborate on controlling properly all the traffic situation on those intersections based on data being collected by the computer vision systems. The traffic data measurement systems are using fixed point cameras and drive recorders and the computer vision system is employing CNN.



Vehicle detection system by CNN

**Development of edge computing systems**: Edge computing is a distributed computing paradigm which brings computation and data storage closer to the location where it is needed, to improve response times and save bandwidth. We aspire to develop edge computing systems using single board computer and various sensors, and those systems help the things or the machineries correspond to their situations and emergency.



Edge computing system

Fixed point cameras equipped in two intersections

**Analysis of non-linear vibration behavior:** A lot of problems still remain to be done in nonlinear vibration field such as rocking and rotational vibration, new approaches are needed to obtain the better solutions and the neural network is one of those. For example, The neural network with suitable selection of system inputs and outputs are Applicable for system identification of nonlinear vibration by learning of response.

# Evaluation of High Field Dielectric Properties of Polymer Insulating Material

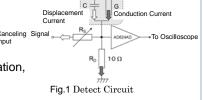
Name TOHYAMA Kazuyuki			E-mail	tohyama@numazu-ct.ac.jp			
Job Title	e Professor		Degree	Doctor (Engineering)			
Academic	Society and Association	IEEJ, I	IEEJ, IEEE, JSEE				
Research F	Keywords	High Field, Insulating Material, Electroluminescence					
TechnicalFieldsandTopicsfor Vpossible for collaboration•Evalue		r Various Kinds aluation of Inc	Dissipation Current Waveform and of Polymeric Insulation Sheet und eption and Extinction Electric Fiel of Polymeric Insulation Sheet.	ler AC High Field.			

#### Details of the Research Theme

It is possible to evaluate the high field dielectric properties under AC high field with high accuracy by using our equipment.

Dissipation current waveform observed by Displacement Current Bypassing Method.

Over 99 % of the total current flows the insulator is a displacement current. In order to detect the quite small conduction current which include harmonic component, an inversed displacement current is applied to the shunt resistor. As the results of an inversed displacement current application, only the conduction current component flows the detecting resister and its signal is observed.



(Displacement Current Bypassing Method)

#### <Sample and Conditions>

40 mm High voltage

#### Fig. 2 Film's Geometry

(3-terminal electrode system)

system is formed on both side of sample sheet by the gold evaporation in vacuum. Maximum applied voltage is 14.0 kV. Though the maximum frequency depends on the sample capacitance, it is around 10 - 400 Hz.

Sheet sample size is 60 mm × 60 mm, and its thickness is around 0.1 - 0.2 mm. 3 terminal-electrode

# Electroluminescence (EL) observed by Photo Multiplier Tube (PMT). What is EL?>

"Dissipation current waveforms" give the information about the charge movement in the insulator. On the other hand, "EL" gives the information of energy between the conduction level and the impurity level. The Head-On Type PMT (R943-02/ Hamamatsu) is photon counting type PMT. Its head size is 2 inch and it observe the visible light which wavelength from 200 to 800 nm.

EL is the luminescence which principle is same as LED. But, as its intensity is extremely weak luminescence incident Light phenomena compared to the light of LED, very sensitive and high accurate photo sensor PMT is used for this observation. As the enough positive and negative charges are supplied into insulator under high field and those charges are recombined, the EL will be observed. From the information about the applied field, the timing, Fig. 3 PMT the distribution of EL wavelength, it is possible to consider the conduction mechanism of a polymeric sheet under AC high field.

## **Construction of Emergent medical support robot system**

Name	AOKI Yusuke		E-mail	y.aoki@numazu-ct.ac.jp	66	
Job Title	Associate professor		Degree	Master of Engineering		
Academic Society and Association		The Robotics Society of JapanThe Japan Society of Mechanical Engineers				
Research Keywo	ords	medical robotics, social implementation robotics, robotic-echography				
Technical Fields and Topics possible for collaboration			<ul> <li>Manipulator design / production / control</li> <li>Construction of hybrid control system of position / force / image control</li> <li>Skilled technique analysis using motion capture system</li> <li>Biological signal measurement</li> </ul>			

#### **Details of the Research Theme** Ultrasound diagnosis support robot to reduce doctor's burden

#### I have constructed a robot system that reduces the burden on both examiners and patients in ultrasound diagnosis.

Diagnostic support systems that substitute ultrasound probe scanning technology by a robot have attracted attention. Ultrasound diagnostic support robot systems realize more precise probe positioning as well as application for teleechography examination for isolated islands and doctorless villages, automatic inspection by robot alone, and training of inexperienced examiners, etc. Therefore, ultrasound diagnostic support robots for various organs have been developed in many institutions in Japan and abroad.

This study was carried out to realize an emergent medical support robot system that reduces the physical and mental burden of not only patients but also doctors and laboratory technicians.

In this study, we have developed a serial link-type robotic echography for a diagnostic and therapeutic system that can cope with lateral position diagnosis. Next, we evaluated the mental rotation ability potentially possessed by physicians and laboratory technicians in ultrasound diagnosis. Analyzing unique techniques used by experts and quantitatively indicating the mental rotation ability will expose problems faced by inexperienced examiners and lead to support for reducing the burden on doctors.

Next, with the experimenter cooperating with the robot, an experiment was conducted to calculate an intention estimation matrix that measures the direction and size of the probe scan intended by the inspector. As a result, regardless of the positional relationship between the robot and the experimenter, we succeeded in estimating the intention of the probe scan of the experimenter.

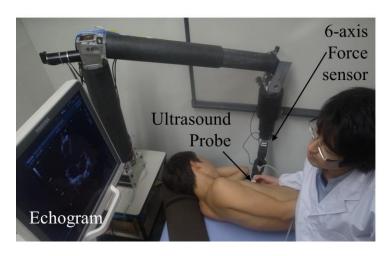


Fig.1 Robotic-echography system



Fig.2 Estimation of organ shape by echogram processing

## Current Control of IPMSMs Based on Maximum Torque Control Reference Frame

Name	OHNUMA Takum	i	E-mail	ohnuma@numazu-ct.ac.jp	-(9E)
Job Title	Associate Professor		Degree	Dr. Eng.	
Academic Society and Association		The In	The Institute of Electrical Engineering of Japan		
Research Keywo	ords	Electri	c Motors, Power I	Electronics, Modeling, Coordin	ate System, Control
Technical Fields and Topics possible for collaboration				pased on Extended Electromot igh-Performance Motors /isualization	ive Force Model

#### Details of the Research Theme

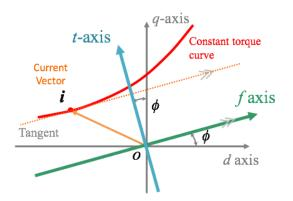
Maximize electric driving potential with control.

Our research interests are mainly related to power electronics and motor control technologies. Especially, modeling technologies are the biggest themes of our laboratory. We create mathematical models for motor controls. Objective of our research is to improve performance of motor drive systems, such as extension of operating range in speed-torque plane. Efficiency improvement and downsizing of drive systems are also important.

Recently, applications of IPMSMs (Interior Permanent Magnet Synchronous Motors) have been expanding in a wide variety fields such as electric and hybrid vehicles, trains, pumps, home appliances, and so on. The IPMSMs feature compact and efficient, and also, they have high power density. Permanent magnet motors are flexibly designed so as to satisfy the needs for each application. Recent special-designed machines are called application-specific motors. Application-specific motors need appropriate control techniques, because the torque characteristics are complicated and nonlinear.

In the controller, we generally use a rotating reference frame, which is called d-q axes. The d-q axes are coordinate system synchronizing with the rotor. The d-axis is defined to the direction of the magnetic pole of the permanent magnet in the rotor, and the q-axis is defined to the orthogonal direction of the d-axis. On the other hand, we define a unique coordinate system suitable for the controls of IPMSMs, which is called f-t axes, "Maximum Torque Control Reference Frame." The f-t axes are based on a constant torque curve. The constant torque curve is a current vector locus where the motor torque is constant. The f-axis of the maximum torque control reference frame is defined to the direction parallel to the tangential line of the constant torque curves. The f-t axes have a lot of interesting characteristics in terms of the IPMSM controls. We develop various control techniques based on the f-t axes.





 $\phi$  : Tangential angle of the constant torque curve Maximum Torque Control Reference Frame

# Development of thermal fluid measurement system by using embedded device

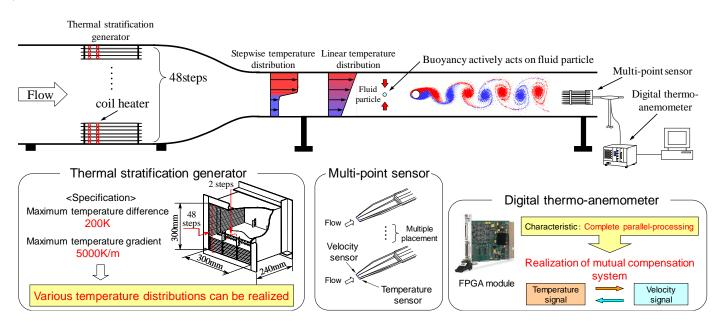
Name	OHBA Katsuhisa		E-mail	ooba@numazu−ct.ac.jp	30
Job Title	Associate Professor		Degree	Doctor of Engineering	
Academic Socie	Academic Society and Association		The Japan Society of Mechanical Engineers, The Japan Society of Fluid Mechanics, The Institute of Electronics, Information and Communication Engineers		
Research Keyw	ords	Fluid E	Engineering, Wind T	unnel Experiment, FPGA devic	e
possible for collaboration				innel experiment and fluid meas mal fluid measurement system .abVIEW	

#### Details of the Research Theme

Main theme of this laboratory is the experimental research on heat and momentum transfer in a stably stratified mixing layer through a wind tunnel experiment. Utilizing digital technology, a thermal fluid measurement which previously required specialized knowledge and skills has been facilitated. By combining mechanical engineering, electrical and electronic engineering, and information processing technology, the thermal fluid measuring instrument and the multi-point measurement system have been developed.

When evaluating the performance of various types of thermal equipment, it is important to obtain an information about temperature and velocity of airflow with high accuracy. The thermo-anemometer which consists of the cold-wire thermometer and the hot-wire anemometer is one of the method for simultaneous measurement of the temperature and the velocity with high time resolution. This measurement system has sufficient frequency characteristics and S/N ratio (DC~5 kHz, 60 dB) to measure high frequency components. In this laboratory, the research on improving the accuracy of compensation circuits mounted on the thermo-anemometer is conducted by using a Field Programmable Gate Array (FPGA). FPGA is a digital device whose internal logic circuits can be reconfigured by a user program.

The low-speed wind tunnel equipped with the thermal stratification generator having a coil heaters is able to form a stratified flow with a temperature difference about 100 K at U=3.0 m/s (test section  $100 \times 100 \text{ mm}^2$ ). Buoyancy effect on a heat and momentum transfer is experimentally evaluated in a various thermally conditions.



# **Development of Automated Patch-clamp System**

Name	KOTANI Susumu		E-mail	kotani@numazu-ct.ac.jp	68		
Job Title	Associate Professor		Degree	Ph. D.			
Academic Society and Association		The Biophysical Society in Japan, The Society of Instrument and Control Engineer					
Research Keywo	Research Keywords		Biomedical Engineering, bio-signal recording, electrophysiology				
Technical       Fields       and       Topics       •         possible for collaboration       •       •       •       •         .       .       •       •       •			tracellular calcium	ne) culture, transformation n ion optical recoding tenance of patch-clamp syste g, analysis	m		

#### Details of the Research Theme

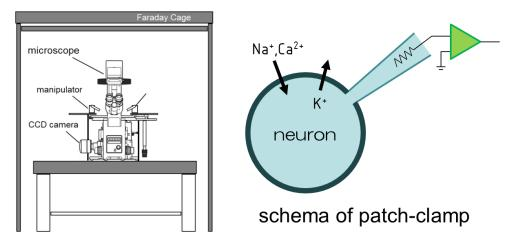
*Selling Point:* The machine automatically pushes the electrodes to the cells, even if you unfamiliar operate micromanipulator under the microscope.

Unlike cell suspensions, tissue sections maintain a network between cells, making it possible to examine the connections between cells. What functions and effects of expressed genes and when transplanting neurons derived from stem cells (eg, iPS cells) into the brain, the transplanted neurons and existing neurons When examining the relationship with the network, the patch clamp method using brain slices is suitable.

The slice patch clamp method was gold standard used by researchers specializing in physiology, but researchers in regenerative medicine and molecular biology are beginning to be interested in slice patch clamp as an effective research method.

However, this slice patch clamp device requires skill in micromanipulator operation, which can be called a craftsmanship, and is a barrier for researchers who want to introduce it as a new research method.

Therefore, we will try to automate the operation of micromanipulators by applying image recognition technology, and aim to develop a system that can be used with the same level of skill as microscopic observation.



We have studied to improve cognitive decline with aging using animal brain tissue sections.

As the development of stem cell research, it has become necessary to confirm that neurons and cardiomyocytes derived from stem cells has the same properties as mature cells from normal development, not only in morphology but also in function. The patch clamp method used only by neurophysiologists is complicated to use. This complexity deters regenerative medicine researchers from using it. I would like to solve this problem by advantage of knowing the research experience.

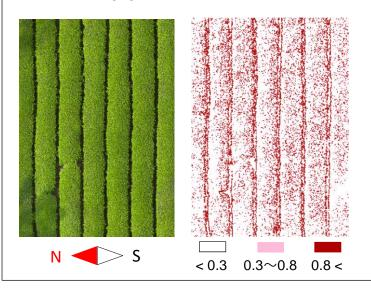
# Regional theme: Examples using machine learning, geographic information system, and social big data

geograp		a social big data			
Name	SUZUKI Shizuo		E-mail shizuo.suzuki@numazu-ct.ac.jp	E.E.	
Job Title	Associate professor		Degree	Ph. D	
Academic Society and Association		GIS Association of Japan. The Scociety of Eco-Engineering			
Research Keyw	ords	Remote sensing,, Machine learning, GIS, Social big data			
Technical Fields and Topics possible for collaboration			-	s of data on agriculture, forest ogy and machine learning	try, and tourism usin

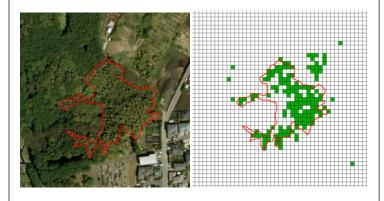
#### Details of the Research Theme

I will work with local people on topics that are closely related to the region, mainly in eastern parts of Shizuoka Prefecture, , Mt. Fuji, Hakone region and Izu Peninsula.

The figure on the left is a tea garden taken from above with a digital camera. The figure on the right is a map that estimates the percentage of new leaves at the same location using remote sensing technology. This makes it possible to determine where tea leaves have high growth rates over a wide area.



The left figure is an aerial photograph of a bamboo forest. The green part in the right figure is the bamboo forest extracted from aerial photographs using machine learning. In both figures, the red line indicates the bamboo forest edge.



Maps that shows the shooting locations such as scenery from Flickr, a photo sharing site that is one of the SNSs, according to the number of shots. The upper and lower figures indicate Japanese and foreigners, respectively. The maps show the results of four years after Mt. Fuji was registered as a World Cultural Heritage. To use social big data in this way is one of the tools for investigating the trend of tourists.

